

PrimeX-LV (PV 10KBA-L) Product Specification Ver 1.0

Revision History:

| Date | Revision | Description | Owner |
|------------|----------|-----------------|--------|
| 2023-10-25 | V1.0 | Initial Release | XQ Liu |
| | | | |
| | | | |
| | | | |
| | | | |

Table of Contents

| 1. System | 3 |
|---|----|
| 1.1 Applicable Scope | 3 |
| 1.2 Standard Environmental Test Conditions | 3 |
| 1.3 System Appearance/Component | 3 |
| 1.4 Detailed Specifications | 3 |
| 1.5 Electrical Schematic | 5 |
| 1.6 Battery System Panel Connector | 5 |
| 2. Scope of Supply | |
| 3. Label | |
| 3.2 SN Label | |
| 4. Package, transportation and storage | |
| 4.1 Package | 10 |
| 4.2 Transportation | 11 |
| 4.3 Storage | 12 |
| 5. Appendix Handling Precautions and Guidelines for Product | |
| 6. Disclaimer | |
| 7. Routine maintenance | 18 |
| o. Recycling disposal | 19 |

1. System

1.1 Applicable Scope

Installers need to install overcurrent protection and isolation devices (i.e. circuit breakers) between the inverter and the battery system, as well as between the parallel batteries, as required by local regulations.

1.2 Standard Environmental Test Conditions

Unless otherwise specified, all tests stated in this Document are conducted at below conditions:

- 1. Temperature:25±2 °C (Temperature Condition)
- 2. Humidity: 5%~95% RH (Non-Condensing)

Throughout this document, numeric criteria annotated by "*" means such criteria are only applicable to fresh unused Product within 30 days from COMPANY manufacturing date. Products either have been used or stored for a period longer than 30 days by Customer and/or its customer may exhibit an inferior numeric parameter than such criteria. Customer agrees that such occurrence does not constitute non conformance of specification.

1.3 System Appearance/Component

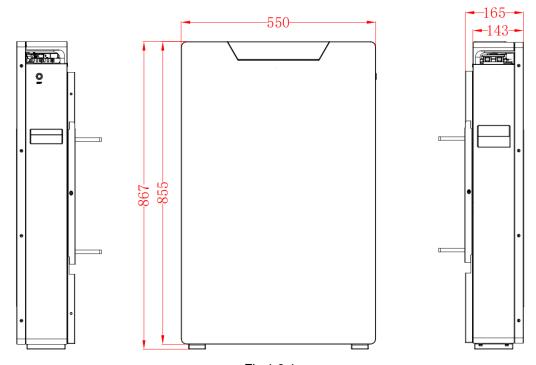


Fig 1.3.1

1.4 Detailed Specifications

| Key Item | Specification | Remark |
|------------------------|-------------------------------------|-----------------|
| Rated Capacity | 200 Ah | |
| Rated Voltage | 51.2 V | |
| Rated Current | 0.6C,120 A | |
| Working Voltage Range | 44.8-58.4 V | |
| Poted Energy | 10.24 kWh | Rated DC Power: |
| Rated Energy | 10.24 KVVII | 5.12kWh |
| Max. Parallel Quantity | Max.16 Sets In Parallel ,163.84 kWh | |

| Rated Charging Current | 0.6C ,120 A | |
|-------------------------------------|---|-------------------------|
| Maximum Charging | 0.6C ,120 A | |
| Continuous Current | 0.00 ,120 A | |
| Rated Discharge | 0.6C ,120 A | |
| Current | 0.00 ,120 /1 | |
| Max Discharge | 0.6C ,120 A | |
| Continuous Current | 0.000 , 1.20 / 1 | |
| Battery Max | | |
| Charge/Discharge | 6.14 kW / 6.14 kW | |
| Power | | |
| Peak Discharge Current | 160 A / 8.19 kW, 1 min | |
| / Power | · | |
| Standard Charging | 0.5C CC to 57.6V; CV at 57.6V till current is | |
| Method | 0.05C | |
| Available SOC Range | 0% ~ 100% | |
| SOC Transportation Range | 50% | |
| - | Width: 550 (±5) mm/21.65 in | |
| Dimensions [W*D*H] | Depth: 165 (±5) mm/6.50 in | |
| | Height: 867 (±5) mm/31.21 in | |
| Weight | ~94kg | |
| Operating Temperature ¹ | Charging Temperature: -5 °C~55 °C; | |
| Operating reinperature | Discharg1e Temperature: -15 °C~55 °C | |
| Storage Temperature ² | -15 °C ~ 55 °C | |
| Working Humidity | 5%~95%RH (Non-Condensing) | |
| Altitude ³ | ≤2000 m | |
| Communication | CAN, RS485, Dry Contact | |
| Certificate | TUV, IEC 62619, IEC62040, IEC61000, UN38.3 | |
| Designed Cycle Life | | 0.5C/80%DOD/80%SO |
| (25°C±2°C) | 6000 | H/1 Cycle Per Day |
| | | Working Condition 0.5 C |
| Designed Calendar Life ³ | 15 Years | @ 25 deg C, 80% DoD, |
| | | 1 Cycle Per Day |
| IP Rating | IP65 | |
| Cooling | Natural Cooling | |
| Heating Power | 230.4 W | |
| Environment | RoHS, REACH | |
| Protection Standard | NOIIO, NEACH | |
| Manufacture | China | |
| 1 Recommended operat | ting temperature: 10~30 °C | |

 $^{^{\}text{1}}.$ Recommended operating temperature: 10 $\sim\!30$ °C.

 $^{^2.}$ Recommended Storage temperature: 10 $\sim\!30$ °C.

 $^{^{3}.}$ Recommended working height is less than 2000 m, and the maximum working height is 3000 m.

⁴ For details, please refer to the catalog 6 Disclaimer.

1.5 Electrical Schematic

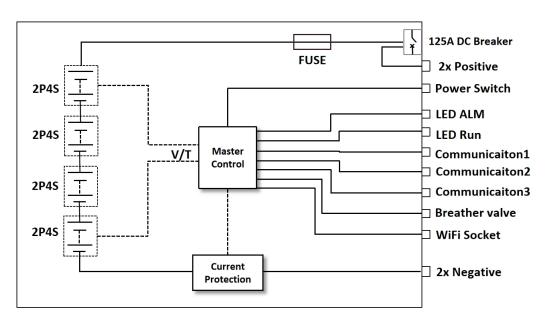


Fig1.5.1

1.6 Battery System Panel Connector

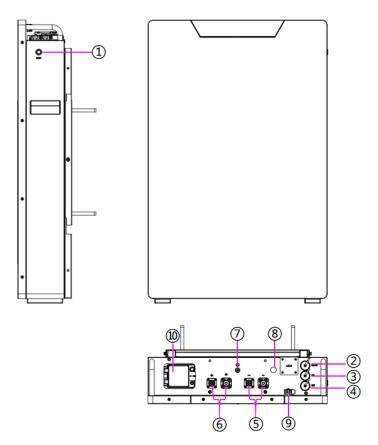


Fig1.6.1

| Item | Name | Model | Remarks |
|------|--------------------|------------|--|
| | Power Switch | | Red light:ALM |
| 1 | | | Blue light:RUN |
| | Communication port | RJ45 | Battery To INVERTER; |
| | 12345678 | | Pin 1:NA |
| | | | Pin 2: PCS-485-A |
| | | | Pin 3: PCS-485-B |
| 2 | | | Pin 4: PCS-CAN-H |
| | | | Pin 5: PCS-CAN-L |
| | | | Pin 6: GND |
| | | | Pin 7: NA |
| | | | Pin 8: NA |
| | Communication port | RJ45 | Internal Connection (LINK IN) |
| | 12345678 | | Pin 1: NC |
| | | | Pin 2: BMS-485-A |
| | | | Pin 3: BMS-485-B |
| 3 | | | Pin 4: DI+ |
| | | | Pin 5: DI- |
| | | | Pin 6: NC |
| | | | Pin 7: BMS-CAN-H |
| | | | Pin 8: BMS-CAN-L |
| | Communication port | RJ45 | Internal Connection (LINK OUT) |
| | 12345678 | | Pin 1: NC |
| | | | Pin 2: BMS-485-A |
| | | | Pin 3: BMS-485-B |
| 4 | | | Pin 4: DO+ |
| | | | Pin 5: DO- |
| | | | Pin 6: NC |
| | | | Pin 7: BMS-CAN-H |
| | | | Pin 8: BMS-CAN-L |
| 5 | Port Negative x2 | PSR8XAB | Black cable 35 mm² /2 AWG, cable plug |
| | | | model: PSRP8XA50 |
| 6 | Port Positive x2 | PSR8XBB | Red cable 35 mm ² /2 AWG, cable plug model: |
| | | | PSRP8XB50 |
| 7 | GND | M6 | Yellow-Green, 10 AWG |
| 8 | Breather Valve | | |
| 9 | WIFI Socket | WiFi Stick | Not selectable |
| 10 | 125A DC Breaker | | |

2. Scope of Supply

| Key Item | Number | Describe | Specification |
|---------------------------------------|--------|--|---------------|
| Battery pack | 1 | | 51.2 V 200 Ah |
| Back plate support | 1 | 2000 o o o o o o o o o o o o o o o o o o | |
| Expansion screw | 4 | | M8*80 mm |
| screw | 2 | | M5*16 mm |
| Mounting positioning board | 1 | | |
| RJ45 Waterproof wiring terminal | 3 | | |
| Positive DC cable | 1 | Red cable, 35 mm²/2 AWG, cable length 1.5 m; one side quick plug terminal :Red_PSRP8XB50, single-sided SC50-10 termina; Continuous flow capacity: 160A | |

| Negative DC cable | 1 | Black cable,35 mm² /2 AWG, cable length 1.5 m; Single-sided quick plug terminal: black _PSRP8XA50, single-sided SC50-10 terminal; Continuous flow capacity: 160A | |
|----------------------|---|--|--|
| Communication cable | 1 | Standard Communication cable,Length:1.5 m_Black_CAT 5 (8P8C), Both injection molding metal crystal head; Battery 4H5L; | |
| Ground wire | 1 | Yellow green wire UL3173 10WAG_Length:1 m,double M6 OT Terminal | |

3. Label

3.1 Product Label

| Model: Rated Energy/Voltage: Rated Capacity: Operation Voltage Range: Rated Current: Charging Temperature: Discharging Temperature: Discharging Temperature: Discharging Temperature: Discharging Temperature: Discharging Temperature: Do not disassemble the battery pack. Do not disassemble the battery pack in water. Do not short-circuit the battery. Do not leave the battery near by fire. Emergency Situations If leaking, fire, wet, or damaged, switch off the breaker on the DC side and stay away from the battery. Do not touch the leaking liquid. Do not use water to extinguish the fire. Sand or dry powder extinguisher is usable. | PrimeVO | DLT | - | |
|---|---|------------------------|----------|----------|
| Rated Energy/Voltage: 10.24 kWh / 51.2 Vdc Rated Capacity: 200 Ah Operation Voltage Range: 44.8 Vdc to 58.4 Vdc Rated Current: 120 A (0.6C) Charging Temperature: -5 ℃ to 55 ℃ Discharging Temperature: -15 ℃ to 55 ℃ Discharging Temperature: 150*165*867 mm IP Rating: IP65 CAUTION Do not disassemble the battery pack. Do not short-circuit the battery. Do not leave the battery near by fire. Emergency Situations If leaking, fire, wet, or damaged, switch off the breaker on the DC side and stay away from the battery. Do not touch the leaking liquid. Do not use water to extinguish the fire. Sand or dry powder extinguisher is usable. | Product Name: | | Pri | meX-LV |
| Rated Capacity: 200 Ah Operation Voltage Range: Rated Current: 120 A (0.6C) Charging Temperature: -5 ℃ to 55 ℃ Discharging Temperature: -15 ℃ to 55 ℃ Dimensions(W*D*H): 550*165*867 mm IP Rating: IP Rating: IP 65 CAUTION Do not disassemble the battery pack. Do not short-circuit the battery. Do not leave the battery near by fire. Emergency Situations If leaking, fire, wet, or damaged, switch off the breaker on the DC side and stay away from the battery. Do not touch the leaking liquid. Do not use water to extinguish the fire. Sand or dry powder extinguisher is usable. | Model: | | PV 1 | 0KBA-L |
| Operation Voltage Range: 44.8 Vdc to 58.4 Vdc Rated Current: 120 A (0.6C) Charging Temperature: -5 ℃ to 55 ℃ Discharging Temperature: -15 ℃ to 55 ℃ Dimensions(W*D*H): 550*165*867 mm IP Rating: IP65 CAUTION Do not disassemble the battery pack. Do not short-circuit the battery. Do not leave the battery near by fire. Emergency Situations If leaking, fire, wet, or damaged, switch off the breaker on the DC side and stay away from the battery. Do not touch the leaking liquid. Do not use water to extinguish the fire. Sand or dry powder extinguisher is usable. | Rated Energy/Voltage: | 10.24 | kWh/5 | 51.2 Vdc |
| Rated Current: 120 A (0.6C) Charging Temperature: -5 °C to 55 °C Discharging Temperature: -15 °C to 55 °C Dimensions(W*D*H): 550*165*867 mm IP Rating: IP 65 CAUTION Do not disassemble the battery pack. Do not short-circuit the battery. Do not leave the battery near by fire. Emergency Situations If leaking, fire, wet, or damaged, switch off the breaker on the DC side and stay away from the battery. Do not touch the leaking liquid. Do not use water to extinguish the fire. Sand or dry powder extinguisher is usable. | Rated Capacity: | | | 200 Ah |
| Charging Temperature: -5 ℃ to 55 ℃ Discharging Temperature: -15 ℃ to 55 ℃ Dimensions(W*D*H): 550*165*867 mm IP Rating: IP 65 CAUTION Do not disassemble the battery pack. Do not immerse the battery pack in water. Do not short-circuit the battery. Do not leave the battery near by fire. Emergency Situations If leaking, fire, wet, or damaged, switch off the breaker on the DC side and stay away from the battery. Do not touch the leaking liquid. Do not use water to extinguish the fire. Sand or dry powder extinguisher is usable. | Operation Voltage Range: | 44.8 | Vdc to 5 | 58.4 Vdc |
| Discharging Temperature: -15 °C to 55 °C Dimensions(W*D*H): 550*165*867 mm IP Rating: IP 65 CAUTION Do not disassemble the battery pack. Do not immerse the battery pack in water. Do not short-circuit the battery. Do not leave the battery near by fire. Emergency Situations If leaking, fire, wet, or damaged, switch off the breaker on the DC side and stay away from the battery. Do not touch the leaking liquid. Do not use water to extinguish the fire. Sand or dry powder extinguisher is usable. | Rated Current: | | 120 | A(0.6C) |
| Dimensions(W*D*H): 550*165*867 mm IP Rating: IP65 CAUTION Do not disassemble the battery pack. Do not short-circuit the battery. Do not leave the battery near by fire. Emergency Situations If leaking, fire, wet, or damaged, switch off the breaker on the DC side and stay away from the battery. Do not touch the leaking liquid. Do not use water to extinguish the fire. Sand or dry powder extinguisher is usable. | Charging Temperature: | | -5 ℃ | to 55 ℃ |
| P Rating: CAUTION Do not disassemble the battery pack. Do not immerse the battery pack in water. Do not short-circuit the battery. Do not leave the battery near by fire. Emergency Situations If leaking, fire, wet, or damaged, switch off the breaker on the DC side and stay away from the battery. Do not touch the leaking liquid. Do not use water to extinguish the fire. Sand or dry powder extinguisher is usable. | Discharging Temperature: | | -15 ℃ | to 55 ℃ |
| CAUTION Do not disassemble the battery pack. Do not immerse the battery pack in water. Do not short-circuit the battery. Do not leave the battery near by fire. Emergency Situations If leaking, fire, wet, or damaged, switch off the breaker on the DC side and stay away from the battery. Do not touch the leaking liquid. Do not use water to extinguish the fire. Sand or dry powder extinguisher is usable. | Dimensions(W*D*H): | 5 | 50*165* | 867 mm |
| Do not disassemble the battery pack. Do not immerse the battery pack in water. Do not short-circuit the battery. Do not leave the battery near by fire. Emergency Situations If leaking, fire, wet, or damaged, switch off the breaker on the DC side and stay away from the battery. Do not touch the leaking liquid. Do not use water to extinguish the fire. Sand or dry powder extinguisher is usable. | IP Rating: | | | IP65 |
| | Do not immerse the battery pack in v. Do not short-circuit the battery. Do not leave the battery near by fire Emergency Situations If leaking, fire, wet, or damaged, sw. off the breaker on the DC side and away from the battery. Do not touch the leaking liquid. Do not use water to extinguish the fisand or dry powder extinguisher is | water. itch stay | | |

Requirement: Dimension: 80x150 mm;

Scale 1:1 according to drawing scale;

Material: PET;

Single-sided adhesive: 3M 467MP;

3.2 SN Label



B L F 051 200 P 0 0 23 1 C 0001

Requirement: Dimension: 50x15mm,code height: 10 mm

Scale 1:1 according to drawing scale;

Material: PET;

Single-sided adhesive: 3M 467MP;

4. Package, transportation and storage

Customer shall ensure that the Products are handled, operated, used and maintained by professionals qualified for such Products and that such professionals shall handle the Products in accordance with the Product User Manual ("User Manual") provided by COMPANY as well as in accordance with local laws and regulations. Customer shall alert its customers, contract manufacturers, agents, distributors, service providers and end users of the risks of the products given and are provided with adequate instructions as per such User Manual; Customer shall also ensure that Customer's obligations as specified in the Document as well as the User Manual are, through a printed label on host device, or through Customer's user manual, or a help file or Customer's Internet website, contractually imposed on Customer's own customers and distributors, and by them further down to the end users so that the entire chain is committed to the above obligations and so that the products are properly handled, operated, transported, used and maintained.

4.1 Package

4.1.1 Battery packing

Dimensions of wooden cases: 920 mm (L) *680 mm (W) *345 mm (H). The packaging process is shown in the following figure

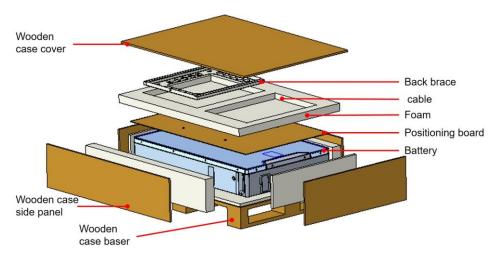


Fig4.1.1

4.1.2 Stacking method

Can only stack 6 layers at most, the total height is 2070 mm;Paper box should be equipped with corner protection and wrapped with films

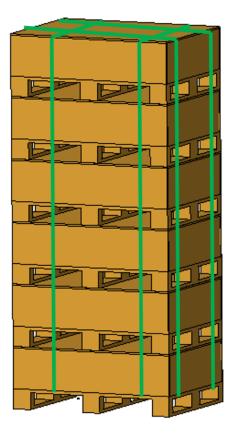


Fig4.1.2

4.2 Transportation

Modules has cleared UN38.3 (Section 38.3 of the seventh Revised Edition of the Recommendations on the Transport of Dangerous Goods: Manual of Tests and Criteria) and SN/T 0370.2-2009 (Part 2: Performance Test of the Rules for the Inspection of packaging for Exporting Dangerous Goods). The module is classified as class 9 dangerous goods, and shall be transported in accordance with the following:

- 1. Use van-type vehicle including container and metallic van-type vehicle. Platform vehicle and convertible are prohibited
- 2. In order to protect modules from moving, falling or crashing, bandages and bubble bags shall be adopted during transportation. Specifically, bandages apply to both long and short distance transports, and at least the last 1-2 rows at vehicle rear shall be bandaged. Short distance transport does not need bubble bags. But both bubble bags and bandages (at least the vehicle rear) should be used for long distance transport. If there isn't enough space for bubble bags, bandage application inside the whole car is an option.
- 3. Vehicle in the middle of unloading should berth near dock. Vehicles waiting to be unloaded should keep a safe distance of 6m from warehouse. The vehicle prohibits debris stacking and should stay away from other vehicles.
 - 4. Prohibit mixing up with explosive, inflammable or toxic objects.
 - 5. Prohibit piling up with other objects.
 - 6. Maintain original packaging and keep labels complete and recognizable.
 - 7. Prevent from direct exposure to sunlight, rain, condensation and mechanical damage.
 - 8. Do not stack modules more than five layers and do not stack BMS Boxes more than 4 layers.

9. Maintain temperature between -10°C and 45°C, and keep humidity within 5%-95%RH during the storage.

- 10. Carriers should be equipped with extinguishers designed specifically for lithium battery, which are used together with fire protection water and sand
- 11. A damaged box or rattles during transport may indicate rough handling. Describe the damages on the delivery receipt before signing. If an obvious damage such as package hole or serious impact is found, please contact COMPANY

4.3 Storage

4.3.1 Warehouse Management

- 1. It is not recommended to store modules in 7-meter-height warehouse. In case of the warehouse, Modules should be placed not higher than two meters from floor.
- 2. Modules with safety deficiency and normal modules should be stored in separated areas with wall in-between or in different fire protection zones.
- 3. Prevent electrical fire sources. Electrical tube, switch box and socket should be undamaged. 0.5 meters from floor standing air conditioner and dehumidifier should be free from inflammable materials. Use cold light source in warehouse. If spotlight is used, at least one meter therefrom should be free from other inflammable materials.
- 4. Warehouse should be labeled with smoking ban and confirmed without cigarette butts. Smoking points should be reasonably designed with a fire-retardant wall separating warehouse. Wind at exit cannot blow cigarette butt to the ground near warehouse.
- 5. Rodent prevention measures should be taken in the warehouse, such as blocking holes, putting floor baffles. The clearance of door slots should be less than 10mm.
- 6. Warehouse canopy must use fire retardant materials . Prohibit inflammable materials like plastic or canvas.
- 7. Warehouse should be equipped with fire detector, watch-keeper, and surveillance video cameras and videos should be kept for at least one month.
- 8. It is recommended that batteries not be stored for a long period. They should be used soon after being deployed onsite. The batteries should be handled according to the following requirements.

| Required Storage Temperature | Actual Storage Temperature | Recharge Interval | Remarks |
|---------------------------------|-------------------------------|-------------------|---|
| | T ≤ −15°C | Not allowed | Not reaching the time for |
| | -15°C < T ≤ -10°C | 6 months | recharge: Use the battery soon |
| –15°C < T ≤ 55°C | –10°C < T ≤ +25°C | 12 months | as possible. Reaching the time for recharge: Recharge the |
| | 25°C < T ≤ 35°C | 9 months | batteries. |
| | 35°C < T ≤ 55°C | 6 months | |
| | 55°C < T | Not allowed | |

8.1. Dispose of deformed, damaged, or leaking batteries directly irrespective of how long they have been stored.

8.2. The storage duration starts from the latest charge time labeled on the battery package. If a battery is qualified after recharge, update the latest charge time and the next recharge time (next recharge time = latest charge time +recharge interval) on the label.

- 8.3. The maximum power storage period of a lithium battery is three years. A lithium battery can be recharged at most for three times within the three years. For example, it can be recharged every 8 months or every 12 months. It is recommended that batteries be scrapped if the maximum allowable storage period and recharging times are exceeded.
- 8.4. If a lithium battery is stored for a long time, capacity loss may occur. After a lithium battery is stored for 12 months in the recommended storage temperature, the irreversible capacity loss rate is 3%–10%. If customers perform the discharge test according to the specifications, they may fail to pass the test if the storage capacity of the battery is not 100% of the rated capacity.
- 9. Module performance is vulnerable to chemical corrosion, strong acid, strong base, electrochemical corrosion, salt spray and radiation

4.3.2 Fire extinguish device

- 1. Battery sites must be equipped with multiple varieties of battery fire extinguishers, including fire sand, blanket and powder extinguisher.
- 2. It is recommended to deploy a micro fire station with firefighter uniforms, helmets, fire protection masks, safety gloves, and at least one set of first aid kit including medical devices and drugs.

4.3.3 Smoke discharge

- 1. Equip the room with independent fans that run 24 hours/7 days and have failure alert function. Fans should coordinate with smoke detectors or gas concentration detectors.
- 2. The ventilation capability should not be less than 12 times per hour and wind speed should exceed 0.5 meter per second.
- 3. Fan portfolio includes axial flow fan on wall (effective distance less than 5 meters), fan with fixed air hose, and mobile fan with flexible aluminum foil. The combination of wall fan and mobile fan is recommended.

4.3.4 Fire retardant buildings

Warehouse and plant should use level two fire retardant buildings, like rock wool colour steel plate, plasterboard and iron rain-shed. Inflammable materials like foam and plastics are prohibited.

4.3.5 Separate storage

- 1. Do NOT store lithium batteries with inflammable or toxic objects.
- 2. Design various fire protection zones. Store normal modules and modules with safety deficiencies separately.

4.3.6 Recharge

Keep the shipment module SOC less than 50% and charge the module if it has been stored for more than 12 months.

Set CV to 51V and CC to 10A and charge the module for 2H until module terminal blocks are measured ranging from 46.2V to 51V.

5. Appendix Handling Precautions and Guidelines for

Product

These Handling Precautions and Guidelines for Rechargeable Battery System ("Handling Precautions and Guidelines") shall only apply to the modules manufactured by COMPANY. Customer shall strictly follow these Handling Precautions and Guidelines, and shall alert its customers, contract manufacturers, agents, distributors, service providers and end users of the risks of the modules and shall ensure that Customer's obligations as specified in the Document as well as the Handling Precautions and Guidelines are, through a printed label on host device, or through Customer's user manual, or a help file or Customer's Internet website, contractually imposed on Customer's own customers and distributors, and by them further down to the end users so that the entire chain is committed to the above obligations and so that the products are properly handled, operated, transported, used and maintained.

Statement(1):

Customer is requested to contact COMPANY in advance, if and when the customer needs other applications or operating conditions than those described in this Document. Additional experimentation may be required to verify performance and safety under such conditions

Statement (2):

COMPANY will take no responsibility for any accident or liabilities in the event the Product is used for applications or under conditions other than those described in this Document.

- Use Product under specified charge/discharge conditions.
- Do not immerse in water.
- Do not heat.
- Do not attempt to crush, drop or penetrate the module.
- Do not attempt to have any modification/.
- Leave Product in cool places.
- Stop using Product with any colour change or mechanical damage detected during assembling, charging, normal operation and storage.
- In case of leakage or smells, track to thermal source, remove the thermal source and clean with water.
- Do not place or leave the module and equipment in the reach of children so that they are not able to swallow or mistreat the product. In case of ingestion, consult with a doctor immediately.
- Keep leaked electrolyte away from eyes or skin. In case of leakage contact with eyes or skin, immediately clean with water and seek help from a doctor. Serious damages can be caused due to delayed treatment.
- Do not put the module into a fire. Do not use it or leave it in a place near fire, heaters, or high temperature sources. The heat can melt module insulator and damage safety vent, resulting in overheat, explosion or fire of the module.

•Do not submerge the product in water, or wet the product. If the protective devices are damaged, abnormal charging current and voltage may cause a chemical reaction within the product, which may result in overheat, explosion and even fire of the module.

- Do not connect positive (+) and negative (-) terminals of the module reversely.
- Do not short circuit. Do not contact the module terminals (+ and -) directly with a wire or any metal (like a metal necklace or a hairpin). Otherwise, the module is short circuited and generates excessive current, which may result in overheat, explosion, or fire of the module.
- Do not throw or drop the module. Strong impact may damage the protective devices and an abnormal chemical reaction might occur during charge, resulting in overheat, explosion, or fire of the module.
- Do not drive a nail in, hit with a hammer, or stamp on the module. Otherwise, the module may be deformed and short circuited, resulting in overheat, explosion, or fire of the module.
- Do not solder the module directly. Heat applied during soldering may damage the insulator of the safety vent and mechanism, resulting in overheat, explosion, or fire of the module.
- Do not disassemble or alter the module. The module employs a safety mechanism and a protection device in order to avoid any danger. If they are damaged, the module might overheat, explode or catch a fire.
- Do not put the module in a microwave oven or a pressure cooker. Sudden heat may damage the sealing of the module and may cause overheat, explosion, or fire of the module.
- Do not leave the module in a charger or equipment if it generates an odour and/or heat, changes colour and /or shape, leaks electrolyte, or encounters any other abnormality. In such a case, immediately take the module out of the charger or equipment and keep it away from fire. Otherwise, the module might overheat, explode, or catch a fire.
- Stop charging or using the battery after battery reaches its lifetime, otherwise, as the PACK might cause heat generation, explosion, or fire.
- Do not use the module beyond specified conditions. Otherwise, the module might encounter overheat, damage, or performance deterioration.
- Read the instructions regarding the installation and operation so as to avoid damages due to incorrect operations.
 - The module may have insufficient power capacity after long storage.
 - Knockoff or counterfeit battery.
 - Any inconsistency between serial number, model number, and product code.

6. Disclaimer

6.1 Customer Responsibility

The Customer hereby agrees that it has carefully read and understood any and all terms and conditions, safety precautions and measures set forth in this Document, furthermore, the Customer waives claiming any liability against COMPANY and agrees to bear full responsibilities of the risks for any accidents, bodily injuries, or property loss that may occur due to non-compliance with any of the above.

Regarding a particular Product with the properties, the Customer is obligated to verify the fitness for a particular purpose of such Product described in this Document under certain application. The parameters provided in this Document may vary in different applications and performance may vary from time to time. All operating parameters, including typical parameters, must be validated for each customer application by the Customer's technical experts .

Customer takes full responsibility to verify all requirements (whether voluntary or mandatory) necessary to enter into a certain market or territory, including but not limited to technical, environmental, safety certification or other requirements. Unless expressly provided herein, COMPANY shall in no event be liable for any failure of the Product to fit for a certain application or to meet any requirement necessary to enter into a specific market or territory. The parties agree that the certification items and certification institutions are designated or agreed by Customer. COMPANY will assist the designated certification institutions to conduct testing and issue certificates for the Products by providing all necessary documentations for certification, including specification, product label, application form and samples. The Parties further agree that all expenses and liabilities in connection with or arising from the certification shall be borne by Customer, and COMPANY shall in no event be liable for any costs or expenses in connection with or resulting from any failure to pass the certification or the non -compliance with any voluntary or mandatory certification requirement in any specific territory.

The Product is produced and supplied to the Customer for Business to Business nature, and is not for direct consumer use. Due to safety and technical reasons, the average lifespan for the Product is [13] years from the [manufacturing date], depending on different user habits and conditions ("Average Lifespan"). The term Average Lifespan shall have different meaning from the term Warranty Period. Customer hereby acknowledges the Average Lifespan of the Product and agrees to be responsible to handle after sales service (except for instances where COMPANY limited warranty applies) and take liability for claims raised by end users and consumers, and COMPANY is only responsible in accordance with this Document to the Customer, and not to end users and/or consumers.

Customer agrees to take full responsibility for recycling the Product in accordance with the local laws and regulations in the respective Permitted Territory and shall bear the costs arising therefrom.

Products can only be used and installed within the Permitted Territory as set forth in the cover page of this Document ("Permitted Territory"). The Product warranty is null and void in the event Products are resold, used or installed outside of the Permitted Territory.

Except as expressly set forth in this document, COMPANY makes no representations or warranties

PrimeVOLT

16

of any kind, express or implied, including, but not limited to, warranties

of quality, merchantability, any implied warranties of fitness for a particular use or purpose and non-infringement.

The parties agree that COMPANY shall have no liability or obligation with respect to any infringement, claim or action which is based upon:

- COMPANY incorporation or use of materials, designs, technology or intellectual property designed, designated or instructed by Customer, its affiliates, contract manufacturers, customers, or end users into the Products.
- The combination, assembly, operation, or use of the Products with materials, devices, parts, or software not supplied by COMPANY.
- Modifications, disassembly, repair, and rework to the Products by Customer or any third party without the prior written consent of COMPANY.
- COMPANY modification of the Products in compliance with the design, specification, requirements, or instructions of Customer.
- The claim or action arising from non-compliance with the requirements for use, storage, delivery, assembly, and disposal of the Products designated by COMPANY.
- Use of the Products beyond the scope of intended use under this Document; or any defect that may exist before the Product enters the market or any defect that is unable to be detected by the existing technology at the time the Product enters market.

For any product liability related claim raised against COMPANY, the Customer bears the burden of proof to evidence that :

- (1) the Customer and its contractors, agents, customers or end users have followed the requirements of this Document,
 - (2) there is a product defect
- (3) the accident, claim or liability is solely and directly caused by such product defect. COMPANY is entitled to reject any claim and be released from any liability in the event of Customer's failure to meet the aforesaid burden of proof.

COMPANY shall have no liability or obligation with respect to any Products which have been subjected to abuse, misuse, improper use, negligence, accident, alternation, repair or rework performed by any unauthorized persons or entities other than COMPANY.

Neither party shall be liable for any indirect, special, incidental, punitive or consequential damages of any kind (including lost profits), regardless of the form of action, whether in contract, tort (including negligence), strict liability or otherwise, even if informed of the possibility of such damages in advance.

The parties hereby agree that COMPANY entire liability, if any, in damages, indemnification or

otherwise, shall not exceed the Product price paid by Customer allocable to the specific Product upon which the claim is directly based.

7. Routine maintenance

To ensure the long-term running of the energy storage system, you are advised to maintain batteries regularly.

| Check content | Inspection method | Maintenance cycle | Person liable |
|-----------------------|---|---|---------------|
| System cleanliness | Check whether the appearance of the system is damaged or deformed. | Once every 6 to 12 months | Owner |
| System running state | 1.Check that the battery does not generate abnormal sound when it is in operation.2.Check that the battery parameters are correctly set when the battery is running. | Once every 6 months | Owner |
| Electrical connection | 1.Check that cables are secured. 2.Check that cables are intact, and that in particular, the parts touching the metallic surface are not scratched. | Once every 6 months | Owner |
| Ground reliability | Check that ground cables are securely connected. | The first inspection is 6 months after the initial commissioning. From then on, the interval can be 6 to 12 months. | Owner |

8. Recycling disposal

The batteries may only be disposed of in accordance with the disposal regulations for used batteries applicable at the time of disposal. Immediately decommission any damaged batteries and please contact your installer or sales partner first before disposal. Ensure that the battery is not subjected to moisture or direct sunlight. Ensure quick removal by your installer.

- Batteries, including rechargeable batteries, may not be disposed of in household waste. You are legally obligated to return used batteries.
- Used batteries may contain pollutants that can damage the environment or harm your health if they are not stored or disposed of properly
- Batteries also contain important raw materials such as iron, zinc, manganese, copper, cobalt or nickel and can be recycled.

Do not dispose of batteries in household waste!





